GLASS DOOR MERCHANDISER FREEZER SWING DOORS



EMGF69





Refrigeration System

EM Series

- · Bottom mounted, self-contained and fully detachable Blizzard R290 condensing unit uses environmentally friendly, EPA-compliant R290 refrigerant with zero (0) Ozone Depletion Potential (ODP) and three (3) Global Warming Potential (GWP). Blizzard R290 is easily replaceable and requires no on-site brazing.
- · Electronically commutated (ECM) fan motors achieve rapid cooling with less energy consumption.
- · Full-length air duct ensures optimal cold air distribution (except EMGR5(B).
- · Air circulation guard keeps floor vents from obstruction (except EMGR5(B).
- · Time-initiated and temperature-terminated auto defrost cycle for seamless operation.
- · Large capacity, corrosion-resistant condenser and evaporator coils.
- · Self-maintaining, energy-efficient condensate drain pan requires no external drains or electric heaters.
- · High performance, auto-reverse condenser fan motor supports compressor ventilation and condenser coil cleaning.
- · Pre-wired and ready to plug, 115V/60Hz/1Ph, NEMA 5-15P.



- · White coated steel exterior. White coated interior.
- · Open spaced interior with no walls between compartments.
- · Stainless steel floor interior has rounded corners and detachable drain plug for ease of
- · 2.5" thick high density polyurethane insulation.
- · Six 5" swivel casters with locks on front set. Leg stabilizers standard.

· Shielded LED bar lighting with on/off switch provides bright, high color illumination at lower heat output.

- · Low emissivity double glass panes reflect UV rays for efficient cooling.
- · Matte finish aluminum door frames.
- · Frame heaters prevent exterior moisture build up.
- · Defroster strips keep glass planes clear and fog-free.
- · Self-closing with adjustable torsion system for a positive seal.
- · Snap-in magnetic door gasket make cleaning and replacement an easy process.
- · High strength, die-cast door handles.
- · Pre-installed door locks keep your items safe from theft.

Shelving

- · Four epoxy coated, steel wire shelves with airflow guard per section.
- · Height adjustable stainless steel clips.

Temperature Control

- · Multi-function digital controller with easy to read LED display.
- · Factory preset temperature, -4°F. Temperature setting range from -10°F to 54°F.

Options

- · Additional shelving.
- · 3" swivel casters with locks.
- · 3.5" 6" height-adjustable and interchangeable legs.





















Туре	Doors	Capacity Cu. Ft.	Shelves	Refrigerant	НР	Power V-Hz-Ph	Amps	Crated Weight	Exterior Dimensions		
									L	D	H*
FRZ	3	69	12	R-290	1-1/4 x 2	115-60-1	16	1125 lbs	74.75"	31.625"	80.125"

GLASS DOOR MERCHANDISER FREEZER SWING DOORS



EMGF69

EM Series

DIMENSIONAL DATA

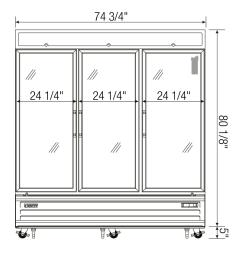
	L	74.75 in.	
External Dims.	D	31.625 in.	
	H*	80.125 in.	
Crated Weight	1125 lbs.		
Doors/Drawers/	3		
Max Weight Sup	-		

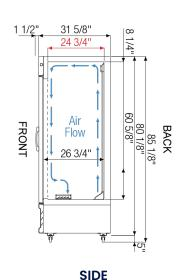
STORAGE DATA

Net Capacity Cu. Ft. 🟲	69
Shelves	12
Barrels	-
20 oz. Bottles	-
12 oz. Bottles	-
12 oz. Cans	-
8" Mugs	-
# of Pans (Top)	-
# of Pans (Drawer)	-
Dividers	-
Trays	-

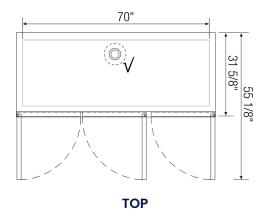
ELECTRICAL DATA

Voltage	115-60-1		
Full Load Amperage	16A		
Feed Wires w/ Ground	3		
Cord Length	9ft		
NEMA Plug Type	-i) NEMA 5-20P		





FRONT



REFRIGERATION DATA

Compressor	Bottom
Refrigerant	R-290
Compressor HP	1-1/4 x 2
BTU/HR [†]	5441 x 2

KEY

D	Door		R	Refriger		
L	Lid		REF	Refriger		
H	Half Door		F	Freezer		
FD	Full Door		FRZ	Freezer		
SD	Solid Door		DUAL	REF/FRZ		
GD	Glass Door		DR	Drawer		
	A	Elevation	Right	Plan	3D	Back

ACCESSORIES & OPTIONS

- Additional Shelving
- AJL03-01
- CASA3-02
- Contact Everest Refrigeration for more information.
- Interchangeable Leg for Caster (Optional)

PLAN VIEW

- 3" Overall Height Caster Assembly - (3) Front (3) Rear